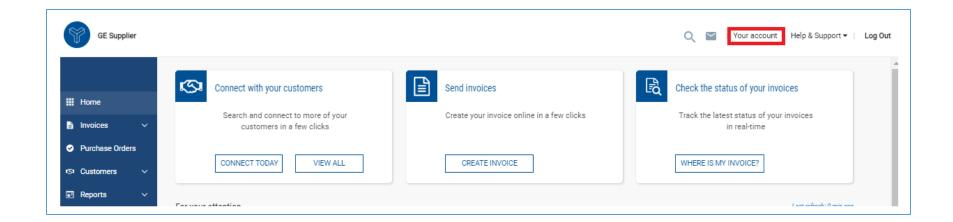


HOW TO ADD TAX TO YOUR INVOICES - CANADIAN SUPPLIERS

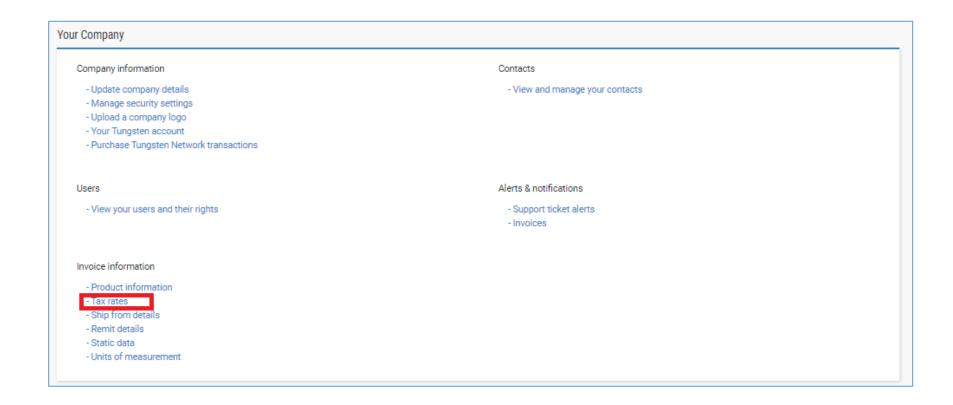
Canada-Based suppliers need to ensure that they have set up all their tax codes on the

- 1. Log on to the Tungsten Network Portal at www/tungsten-network.com/login
- 2. To enter tax as a Canadian supplier you must have your Canadian Tax rates set in your account. To do this click on 'Your account' on the top right hand side of the page



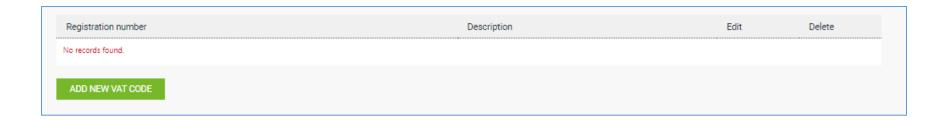


3. Select Tax rates under the Invoice Information section

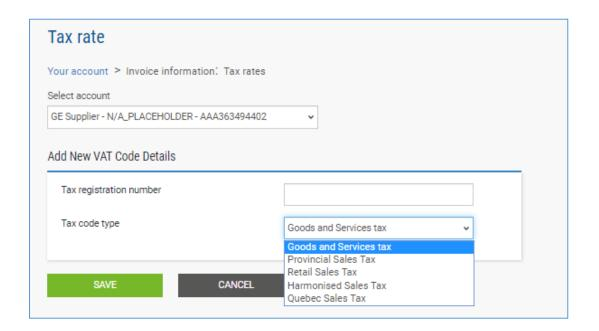




4. Click on add new VAT code

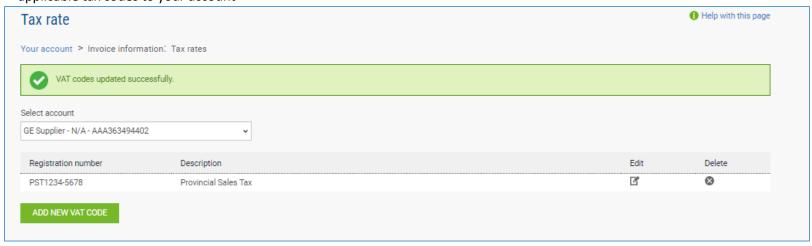


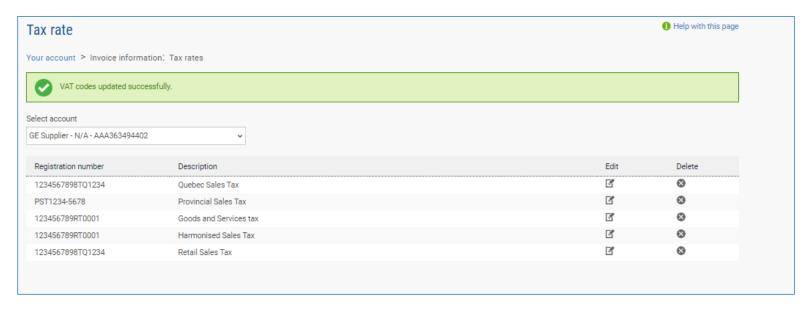
5. Select the tax category and enter the tax registration number applicable to the category. Click Save





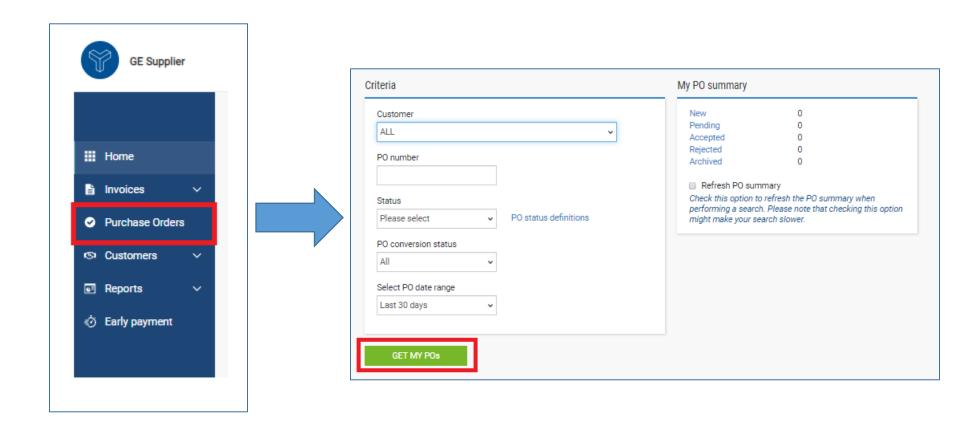
6. Click Add New VAT Code to add another tax rate to your account if applicable. Repeat these steps until you have added all your applicable tax codes to your account







7. Now you can convert your POs into invoices and add applicable tax to each line. Click on Purchase Orders on the left side of the screen. Enter your search criteria and click Get My POs



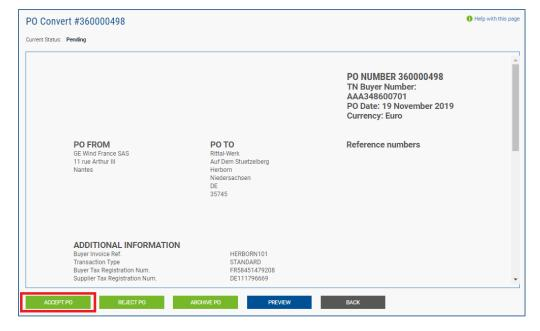


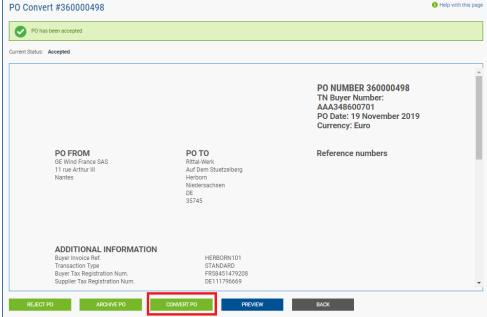
8. Click on the blue circle with white cross next to the PO you wish to convert into an invoice

2019-11- 28 2019-11- 28 2019-11- 28 2019-11- 28 2019-11-	SAS GE Wind France SAS GE Wind France SAS GE Wind France SAS	AAA348600701 AAA348600701 AAA348600701 AAA348600701	New	3 3 1	BATTERY, 12V LEAD AC BATTERY, 12V LEAD AC BATTERY, 12V LEAD AC	1 2	2 2	200.00 100.00 200.00	-	Prev Prev Prev
28 2019-11- 28 2019-11- 28	SAS GE Wind France SAS GE Wind France SAS	AAA348600701	New	1	AC BATTERY, 12V LEAD AC		1			
28 2019-11- 28	SAS GE Wind France SAS			1	AC	2	1	200.00	-	Prev
28	SAS	AAA348600701	New	2						
2019-11-	05.05				BATTERY, 12V LEAD AC	1	1	100.00	-	Prev
28	SAS	AAA348600701	New	1	BATTERY, 12V LEAD AC	4	1	200.00	-	Prev
2019-11- 28	GE Wind France SAS	AAA348600701	New	2	BATTERY, 12V LEAD AC	2	1	100.00	-	Prev
2019-11- 28	GE Wind France SAS	AAA348600701	New	3	BATTERY, 12V LEAD AC	4	0	60050.00	-	Prev
2019-11- 27	GE Wind France SAS	AAA348600701	New	1	BATTERY, 12V LEAD AC	1	0	100.00	-	Prev
2019-11- 27	GE Wind France SAS	AAA348600701	New	0	BATTERY, 12V LEAD AC	1	0	200.00	-	Prev
2019-11- 27	GE Wind France SAS	AAA348600701	New	0	BATTERY, 12V LEAD AC	1	0	100.00	-	Prev
	28 2019-11- 28 2019-11- 27 2019-11- 27 2019-11-	28 SAS 2019-11- GE Wind France 28 SAS 2019-11- GE Wind France 27 SAS	28 SAS 2019-11- GE Wind France AAA348600701 28 SAS 2019-11- GE Wind France AAA348600701 27 SAS	28 SAS 2019-11- GE Wind France AAA348600701 New 28 SAS 2019-11- GE Wind France AAA348600701 New 27 SAS	28 SAS 2019-11- GE Wind France AAA348600701 New 3 28 SAS 2019-11- GE Wind France AAA348600701 New 1 27 SAS 2019-11- GE Wind France AAA348600701 New 0 27 SAS 2019-11- GE Wind France AAA348600701 New 0 27 SAS	28 SAS AC 2019-11- GE Wind France AAA348600701 New 3 BATTERY, 12V LEAD 28 SAS AC 2019-11- GE Wind France AAA348600701 New 1 BATTERY, 12V LEAD 27 SAS AC 2019-11- GE Wind France AAA348600701 New 0 BATTERY, 12V LEAD 27 SAS AC 2019-11- GE Wind France AAA348600701 New 0 BATTERY, 12V LEAD 27 SAS AC AC	28 SAS AC 2019-11- GE Wind France AAA348600701 New 3 BATTERY, 12V LEAD 4 28 SAS AC 2019-11- GE Wind France AAA348600701 New 1 BATTERY, 12V LEAD 1 27 SAS AC 2019-11- GE Wind France AAA348600701 New 0 BATTERY, 12V LEAD 1 27 SAS AC 2019-11- GE Wind France AAA348600701 New 0 BATTERY, 12V LEAD 1 27 SAS AC AC AC	28 SAS AC 2019-11- GE Wind France AAA348600701 New 3 BATTERY, 12V LEAD 4 0 28 SAS AC AC 2019-11- GE Wind France AAA348600701 New 1 BATTERY, 12V LEAD 1 0 27 SAS AC AC AC AC AC 2019-11- GE Wind France AAA348600701 New 0 BATTERY, 12V LEAD 1 0 2019-11- GE Wind France AAA348600701 New 0 BATTERY, 12V LEAD 1 0 27 SAS AC AC AC AC	28 SAS AC 2019-11- GE Wind France AAA348600701 New 3 BATTERY, 12V LEAD 4 0 60050.00 28 SAS AC 2019-11- GE Wind France AAA348600701 New 1 BATTERY, 12V LEAD 1 0 100.00 27 SAS AC 2019-11- GE Wind France AAA348600701 New 0 BATTERY, 12V LEAD 1 0 200.00 27 SAS AC 2019-11- GE Wind France AAA348600701 New 0 BATTERY, 12V LEAD 1 0 100.00 27 SAS AC	28 SAS AC 2019-11- GE Wind France AAA348600701 New 3 BATTERY, 12V LEAD 4 0 60050.00 - 28 SAS AC 2019-11- GE Wind France AAA348600701 New 1 BATTERY, 12V LEAD 1 0 100.00 - 27 SAS AC 2019-11- GE Wind France AAA348600701 New 0 BATTERY, 12V LEAD 1 0 200.00 - 27 SAS AC 2019-11- GE Wind France AAA348600701 New 0 BATTERY, 12V LEAD 1 0 100.00 - 27 SAS AC



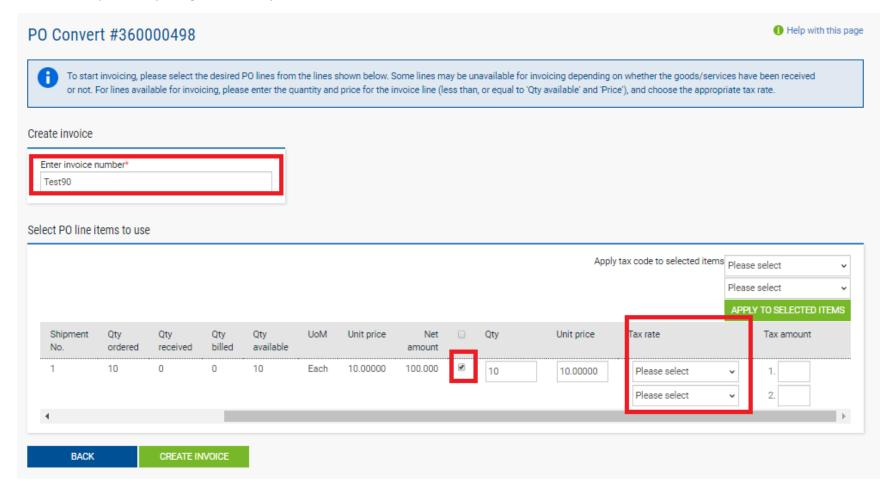
9. You can now review the PO details, click Accept. Once you have accepted the PO you will be given the Option to Convert PO.





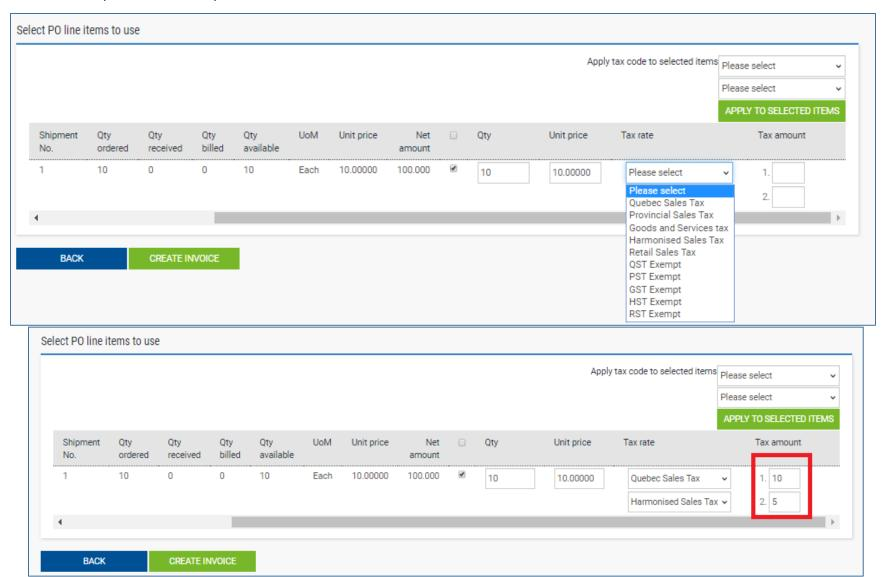


10. Enter your invoice Number. Tick the line you wish to convert into an invoice. Scroll to the right to add tax. You can add up to two tax rates per line by using the two drop downs



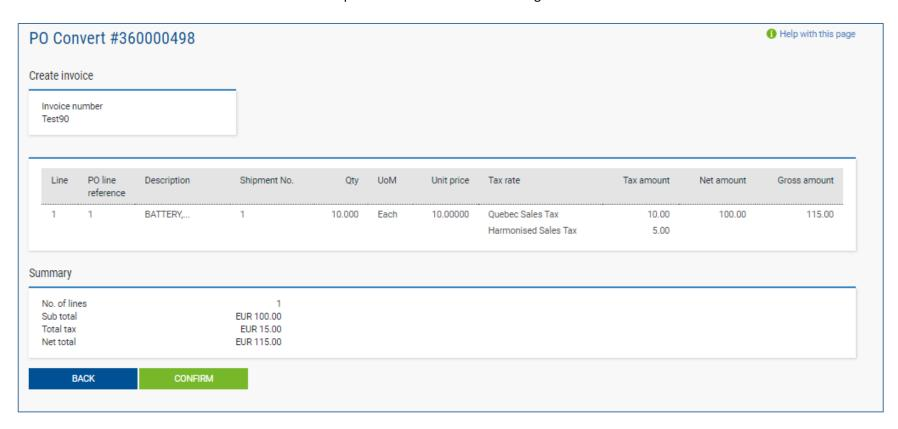


11. When you have selected your tax rate add the amount. Click Create Invoice



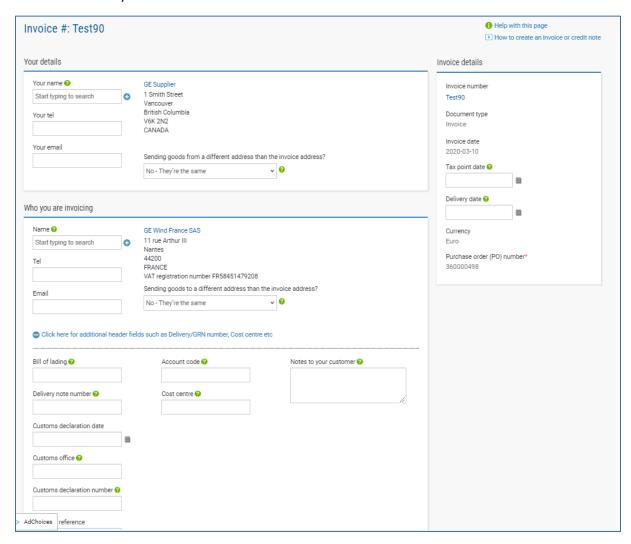


12. Review the Invoice details and click confirm to proceed or Back to make a change





13. Add any additional details to your invoice

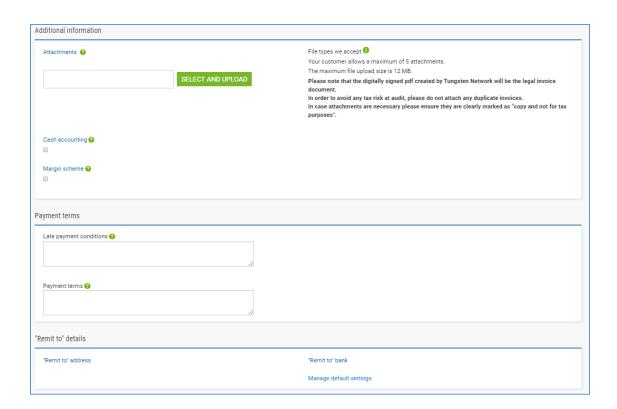




14. If you are invoicing SSS or Healthcare you may enter a freight line if required by clicking "ADD" in the Invoice items section

GE Oil & Gas and GE Renewable Energy do not accept Freight lines and you will not have this option

15. Upload any relevant attachments and enter any further details which are relevant to your invoice





16. Review and Click Send

Summary		
		Invoice (€)
	Total net	100.00
	Total tax	15.00
		Undo changes
	Total gros	s 115.00
SAVE	PREVIEW	SEND
	'	





